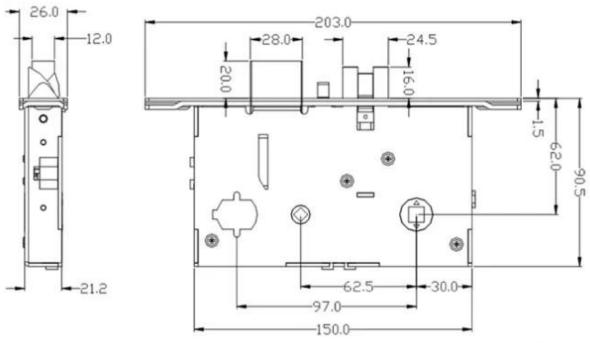
Stainless Steel Luxury Electronic Hotel Door Card Lock With Special Hotel Lock Mortise



Lock Mortise

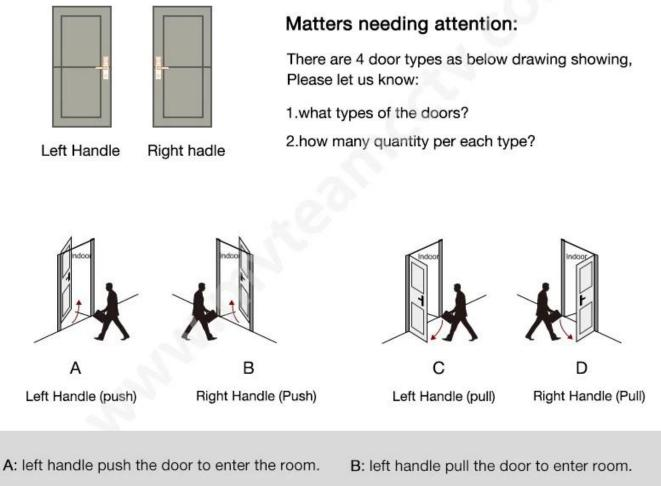




Unit: mm



Door Opening Direction



C: right handle push the door to enter the room.

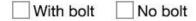
D: right handle pull the door to enter the room.

Are there heaven and earth hook of the door?



How to check?

- 1. Touch the top edge of the door to check if there are lock holes.
- 2. When the door lock is in pop up status, check whether there are lock tongues pops out on the top edge of the door.



Measurement



Contact us

We export the smart door locks to all over the world.

If you have any questions or inquiry about the products, welcome to <u>contact us</u>. We will reply you within 24 hours and quote the best wholesale prices to you.