## **Economical and Durable Fingerprint Smart Door Lock** with C level cylinder and Stainless Steel Lock Mortise For Home, Office, Apartment

#### **Features**


- 1- Multiple unlock mode: Fingerprint, Password, Card, Dynamic key, Mechanical key
- 2- FPC semi-conductor sensor, 360 degree fingerprint recognition
- 3- C-class lock cylinder, Standard 240 x24mm Stainless Steel lock mortise..
- 4- Touch screen keypad, see crystal clear numbersat night
- 5- Powered by 4pcs AA alkaline batteries, 12 months & 180000 times using.
- 6- With USB port for emergency charging
- 7- Suitable for home/office, wooden door, metal door, composite door, fire door group

### **Specs**

Model	K9-ZKM
Material	Zinc alloy
Size	300*72mm
Unlock	Fingerprint, Password, Swipe, Dynamic key, Mechanical key
Fingerprint recognition	360 degree FPC semi-conductor, 100 pieces capacity
Swipe Card	50 sheets
Password capacity	50 groups
Cylinder grade	C-level blade lock core
Lock body material	Stainless steel
Lock body size	Standard: 240mm*24mm
Other functions	Night Crystal Display
Power supply	4pcs AA batteries
Emergency charging	With backup USB port for emergency charging
Color	Silver, Black, Red Bronze
Scope of application	Security door, wooden door, composite door, fire door group

### **Pictures**

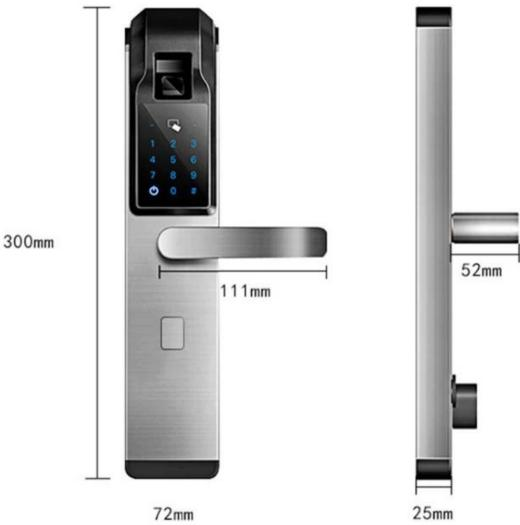















# **Stainless Steel Lock Mortise**



Super C-class Cylinder 16 million secret key C-class B-class A-class 1 mins pry lock

### **Power Supply**

4 x AA(5 alkaline) batteries, 6 months & 180000 times using.





USB Charge With backup USB port for emergency charging.

Warmly notice:

Due to international shipping problem, we will not deliver batteries come with locks. Please buy 4 section 5-Alkaline batteries by yourself from local market.

## Why Do You Need the Smart Door Lock?



Keep your property safe when nobody at home



Don't need worry about can't find the key when going home

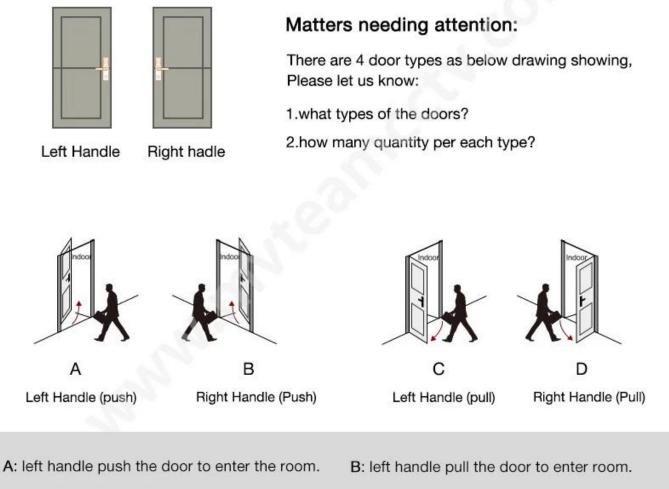


No need to bring a bunch of keys when exercising



Don't need pay to unlocking company when losing the key

# **Door Opening Direction**



C: right handle push the door to enter the room.

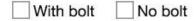
D: right handle pull the door to enter the room.

## Are there heaven and earth hook of the door?



#### How to check?

- 1. Touch the top edge of the door to check if there are lock holes.
- 2. When the door lock is in pop up status, check whether there are lock tongues pops out on the top edge of the door.




# Measurement



- 🔕 Lock side bar length
- Lock side bar width
- Ooor thickness
- Door frame bar width
- Door frame bar length

Please send above measurement data to us. We will recommand the correct locks to you.



#### **Contact us**





We export the smart door locks to all over the world.

If you have any questions or inquiries, welcome to <u>contact us</u>.

We will reply within 24 hours and quote the best wholesale prices to you.